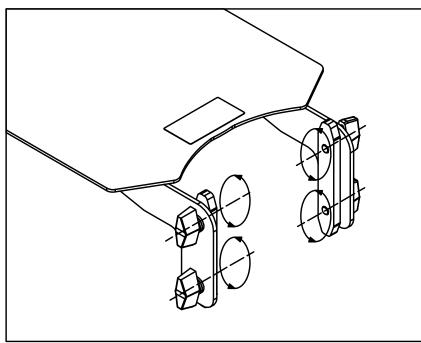
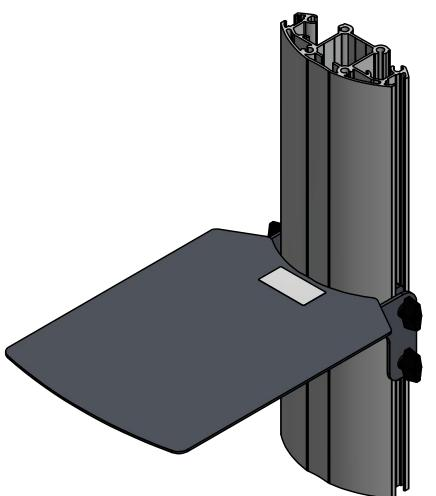
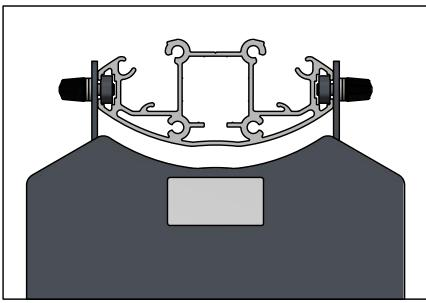
1. Loosen the clamb with the knobs



3. Adjust the height by tightning the knobs

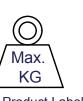




NOTE: All dimensions are ±..., in mm and subject to change

© COPYRIGHT AUDIPACK This print and the information shown thereon, is the property of AUDIPACK. It may not be delivered to others nor reproduced for general circulation without the written consent of the AUDIPACK engineering department.

© COPYRIGHT AUDIPACK



"See Product Label"



Situation EC-838

