


# FACT SHEET

## FFCL model range



## **Next level TV integration**

TV flip down lifts are ideal for the integration of TV's in the ceiling. Space saving in the room because of not temparing with traditional furniture and storage spaces.

Not to forget that a ceiling mounted TV has the best viewing angle for larger rooms and for watching TV from your bed.

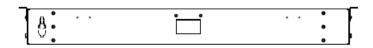
You can expect the best finishing, low noise motion, unvisible TV cabling; a joy to watch at.

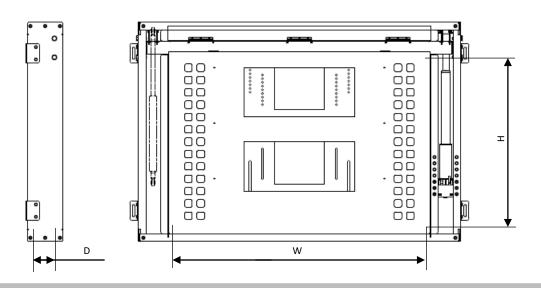
Suitable for Home Cinema, Super Yacht industry, Boardrooms, training facilities etc.



## FACT SHEET

## FFCL model range





### Model range:

FFCL-3032	Max. TV dimensions W980 x H595 x D60 mm	FFCL-6065	Max. TV dimensions W1500 x H870 x D80 mm
FFCL-3032-CF	Max. TV dimensions W980 x H595 x D60 mm	FFCL-6065-CF	Max. TV dimensions W1500 x H870 x D80 mm
FFCL-4046	Max. TV dimensions W1070 x H625 x D60 mm	FFCL-7075	Max. TV dimensions W1720 x H1000 x D100 mm
FFCL-4046-CF	Max. TV dimensions W1070 x H625 x D60 mm	FFCL-7075-CF	Max. TV dimensions W1720 x H1000 x D100 mm
FFCL-5055	Max. TV dimensions W1250 x H725 x D60 mm	FFCL-8090	Max. TV dimensions W2100 x H1204 x D150 mm
FFCL-5055-CF	Max. TV dimensions W1250 x H725 x D60 mm	FFCL-8090-CF	Max. TV dimensions W2100 x H1204 x D150 mm

#### **Technical specifications:**

- Opening angle up to 105 degrees
- Standard (multi)VESA mounting interface.
- Inclusive internal up-and down switch
- Power consumption 230 VAC 2A
- To be controlled by contact relays, optional RS232 or RF remote control
- CE + EMC + UKCA + TüV approved
- Load capacity 30 kg up to 65", 85 Kg 75" up to 90"

#### Benefits:

- Silent motor drive
- Maintanance free
- RAL 9016 finished internal void
- Low power consumption
- Plug & play product

#### **Options:**

- 261436 remote control
- 261318 rotary wall switch
- Automated ceiling finishing (CF models)